

WISCONSIN & SOUTHERN RAILROAD LLC

Simple Tariff: WSOR

Price Authority: 4830

Item: 1000 B

Replaces Price Authority: 4830

Item: 1000 A

Effective Date: October 01, 2021

Expiration Date: September 30, 2022


Commodities:

- * Rates are subject to Tariff WTS 9012 Demurrage and Assessorial Charges.
- * Rates are subject to Tariff WTS 9011 Rules Publication.
- * Rates are subject to WTS 9500 Item 400 Mileage Fuel Surcharge, new base.
- * Freight charges are subject to Rule 11
- * Rates are subject to a selective increase with a 30 day notice.
- * Rates do not include weighing, truck or transload fees.

Contacts:

Watco - Joshua Klossen - Joshua. Klossen@watco.com

Issued By



WISCONSIN & SOUTHERN RAILROAD LLC

Carload

Simple Tariff

WSOR 4830 1000 B Confidential Copy Eff. Date: October 01, 2021 Exp. Date: September 30, 2022

Commodities: 2044310 (BREWERS RICE)

2046710 (CORN GLUTEN RESIDUUM, DRY) 2046740 (CORN GLUTEN FEED RESIDUE)

2092314 (CAKE, MEAL OR SCREENINGS, SOYBEAN, NOT FIT FOR HUMAN CONSUMPTION)

2092316 (SOYBEAN HULLS, NOT PELLETIZED) 2092317 (SOYBEAN HULLS, PELLETIZED)

2092325 (SOYBEAN (SOY) GRITS, SUITABLE FOR HUMAN CONSUMPTION)

2092342 (ORGANIC SOYBEAN CAKE, MEAL, OR SCREENING, NOT FIT FOR HUMAN

CONSUMPTION)

2092390 (SOYBEAN PRODUCTS OR BY-PRODUCTS, MIXED LOADS, VIZ. HULLS, CAKE, CHIPS,

FLAKES, MEAL, OIL CAKE OROIL CAKE MEAL)

2093910 (CANOLA MEAL)

2093922 (CANOLA MEAL PELLETS)

2093939 (CAKE OR MEAL, RAPE SEED OR CANOLA SEED)

General Shipment/Equipment Conditions Applicable to All Rates:

Group 1. Name: WTS 9500 Item 400 FSC

Price is subject to Fuel Surcharge. AND

The Mileage Basis being utilized is PC Miler Rail Fuel Mileage.

General Rate and Minimum Qualifiers Applicable to All Rates

<u>Col Rate Application Minimum Amt. Maximum %Capacity Min. LFVC Amt.</u>

Rate Application is per car N

Issued By

Origin	Destination
From beyond the following switching district(s:)	
MILWAUKEE, WI (City)	OSHKOSH, WI (City)
MILWAUKEE, WI (City)	MILTON, WI (City)
SLINGER, WI (City)	OSHKOSH, WI (City)
SLINGER, WI (City)	MILTON, WI (City)
GRANVILLE, WI (City)	OSHKOSH, WI (City)
GRANVILLE, WI (City)	MILTON, WI (City)

WSOR-LOCAL-WSOR	(Rule 11)	
WJUN-LUCAL-WJUN	(vaie TT)	

Effective: 10/1/2021 Expiration: 9/30/2022

	Tot. Rate - \$1085	
Column 1	Column 2	

Notes


Specific Shipment/Equipment Conditions

- 1 Price applies in Shipper Owned or leased equipment. AND
- 1 Mileage allowance payments will not apply. AND
- 1 Price must be used in combination with other prices for the portion of the shipment prior to specified origin. Separate freight bills will be issued for each price used according to the provisions of Railway Accounting Rule 11. OR
- 2 Price applies in Railroad Owned or leased equipment. AND
- 2 Price must be used in combination with other prices for the portion of the shipment prior to specified origin. Separate freight bills will be issued for each price used according to the provisions of Railway Accounting Rule 11.

Origin From beyond the follo	wing switching district	:(s:)	Destination
MADISON, WI (City)	MADISON, WI (City)		MILTON, WI (City)
MADISON, WI (City)			ROCK SPRINGS, WI (City)
WSOR-LOCAL-WSOR (Rule 11)			
Effective: 10/1/2021 Expiration: 9/30/2022			
Column 1	Column 2		

Column 1	Column 2
Tot. Rate - \$830	Tot. Rate - \$895

Issued By



Specific Shipment/Equipment Conditions

- 1 Price applies in Shipper Owned or leased equipment. AND
- 1 Mileage allowance payments will not apply. AND
- 1 Price must be used in combination with other prices for the portion of the shipment prior to specified origin. Separate freight bills will be issued for each price used according to the provisions of Railway Accounting Rule 11. OR
- 2 Price applies in Railroad Owned or leased equipment. AND
- 2 Price must be used in combination with other prices for the portion of the shipment prior to specified origin. Separate freight bills will be issued for each price used according to the provisions of Railway Accounting Rule 11.

Origin
From beyond the following switching district(s:)

Destination

CHICAGO, IL (City)

DEANSVILLE, WI (City)

WSOR-LOCAL-WSOR (Rule 11)

Effective: 10/1/2021 Expiration: 9/30/2022

Column 1

Tot. Rate - \$1600

Notes

Specific Shipment/Equipment Conditions

- 1 Price applies in Shipper Owned or leased equipment. AND
- 1 Mileage allowance payments will not apply. AND
- 1 Price applies when the equipment tare weight plus lading weight total falls within the range of 0 LB (Pounds) to 268000 LB (Pounds). OR
- 1 Price must be used in combination with other prices for the portion of the shipment prior to specified origin. Separate freight bills will be issued for each price used according to the provisions of Railway Accounting Rule 11.

Issued By



Origin From beyond the following switching district(s:)	Destination
GRANVILLE, WI (City)	DEANSVILLE, WI (City)
WSOR-LOCAL-WSOR (Rule 11)	
,	
Effective: 10/1/2021 Expiration: 9/30/2022	

Column 1

Tot. Rate - \$1672

Notes

Specific Shipment/Equipment Conditions

- 1 Price applies in Shipper Owned or leased equipment. AND
- 1 Mileage allowance payments will not apply. AND
- 1 Price must be used in combination with other prices for the portion of the shipment prior to specified origin. Separate freight bills will be issued for each price used according to the provisions of Railway Accounting Rule 11.

Origin	Destination
From beyond the following switching district(s:)	
MILWAUKEE, WI (City)	ADELL, WI (City)
SLINGER, WI (City)	ADELL, WI (City)
GRANVILLE, WI (City)	ADELL, WI (City)
WSOR-LOCAL-WSOR (Rule 11)	
Effective: 10/1/2021 Expiration: 9/30/2022	

Column 1	Column 2
Tot. Rate - \$849	Tot. Rate - \$916

Issued By



Specific Shipment/Equipment Conditions

- 1 Price applies in Shipper Owned or leased equipment. AND
- 1 Mileage allowance payments will not apply. AND
- 1 Price applies when the equipment tare weight plus lading weight total falls within the range of 0 LB (Pounds) to 268000 LB (Pounds). AND
- 1 Price must be used in combination with other prices for the portion of the shipment prior to specified origin. Separate freight bills will be issued for each price used according to the provisions of Railway Accounting Rule 11. OR
- 2 Price applies in Railroad Owned or leased equipment. AND
- 2 Price applies when the equipment tare weight plus lading weight total falls within the range of 0 LB (Pounds) to 268000 LB (Pounds). AND
- 2 Price must be used in combination with other prices for the portion of the shipment prior to specified origin. Separate freight bills will be issued for each price used according to the provisions of Railway Accounting Rule 11.

Origin			Destination
From beyond the fol	lowing switching distric	t(s:)	
MILWAUKEE, WI (Cit	y)		DEANSVILLE, WI (City)
	WS	SOR-LOCAL-WSOR (Rule 11)	
	Effective:	10/1/2021 Expiration: 9/30/2022	
C 1 1	C 1 2		

Tot. Rate - \$1118	Tot. Rate - \$1207
Column 1	Column 2

Notes


Specific Shipment/Equipment Conditions

- 1 Price applies in Shipper Owned or leased equipment. AND
- 1 Mileage allowance payments will not apply. AND
- 1 Price must be used in combination with other prices for the portion of the shipment prior to specified origin. Separate freight bills will be issued for each price used according to the provisions of Railway Accounting Rule 11. OR
- 2 Price applies in Railroad Owned or leased equipment. AND
- 2 Price must be used in combination with other prices for the portion of the shipment prior to specified origin. Separate freight bills will be issued for each price used according to the provisions of Railway Accounting Rule 11.

Origin	Destination
From beyond the following switching district(s:)	
JANESVILLE, WI (City)	REEDSBURG, WI (City)
MADISON, WI (City)	REEDSBURG, WI (City)

Issued By

Watco Price Management | 8000 W 110th Street | Overland Park, KS 66210 | PricingAdministration@Watco.Com



Page 6 of 13

WSOR-LOCAL-WSOR (Rule 11)			OR-LOCAL-WSOR (Rule 11)	
Effective: 10/1/2021 Expiration: 9/30/2022				
	Column 1 Column 2			

Tot. Rate - \$1005	Tot. Rate - \$1085
Column 1	Column 2

Specific Shipment/Equipment Conditions

- 1 Price applies when the equipment tare weight plus lading weight total falls within the range of 0 LB (Pounds) to 268000 LB (Pounds). AND
- 1 Price applies in Shipper Owned or leased equipment. AND
- 1 Price must be used in combination with other prices for the portion of the shipment prior to specified origin. Separate freight bills will be issued for each price used according to the provisions of Railway Accounting Rule 11. OR
- 2 Price applies when the equipment tare weight plus lading weight total falls within the range of 0 LB (Pounds) to 268000 LB (Pounds). AND
- 2 Price applies in Railroad Owned or leased equipment. AND
- 2 Price must be used in combination with other prices for the portion of the shipment prior to specified origin. Separate freight bills will be issued for each price used according to the provisions of Railway Accounting Rule 11.

Origin		·	Destination
	lowing switching distric	t(s:)	Destination
CHICAGO, IL (City)			REEDSBURG, WI (City)
SLINGER, WI (City)			REEDSBURG, WI (City)
	W	SOR-LOCAL-WSOR (Rule 11)	
	Effective:	10/1/2021 Expiration: 9/30/2022	
Column 1	Column 2		
Tot. Rate - \$1288	Tot. Rate - \$1392		

Issued By

Watco Price Management | 8000 W 110th Street | Overland Park, KS 66210 | PricingAdministration@Watco.Com



Specific Shipment/Equipment Conditions

- 1 Price applies when the equipment tare weight plus lading weight total falls within the range of 0 LB (Pounds) to 268000 LB (Pounds). AND
- 1 Price applies in Shipper Owned or leased equipment. AND
- 1 Price must be used in combination with other prices for the portion of the shipment prior to specified origin. Separate freight bills will be issued for each price used according to the provisions of Railway Accounting Rule 11. OR
- 2 Price applies when the equipment tare weight plus lading weight total falls within the range of 0 LB (Pounds) to 268000 LB (Pounds). AND
- 2 Price applies in Railroad Owned or leased equipment. AND
- 2 Price must be used in combination with other prices for the portion of the shipment prior to specified origin. Separate freight bills will be issued for each price used according to the provisions of Railway Accounting Rule 11.

Origin				Destination
		F	or beyond the followir	ng switching district(s:)
BRODHEAD, WI (City)				CHICAGO, IL (City)
	WS	OR-LOCAL-WSOR (Rule	11)	
	Effective:	10/1/2021 Expiration:	9/30/2022	
Column 1	Column 2	Column 3	Column 4	
Tot. Rate - \$1369	Tot. Rate - \$1529	Tot. Rate - \$1462	Tot. Rate - \$1709	

Issued By



Specific Shipment/Equipment Conditions

- 1 Price applies in Shipper Owned or leased equipment. AND
- 1 Mileage allowance payments will not apply. AND
- 1 Price applies when the equipment capacity falls within range 0 PF (Cubic Feet) to 5000 PF (Cubic Feet). AND
- 1 Price must be used in combination with other prices for the portion of the shipment subsequent to specified destination. Separate freight bills will be issued for each price used according to the provisions of Railway Accounting Rule 11. OR
- 2 Price applies in Railroad Owned or leased equipment. AND
- 2 Price applies when the equipment capacity falls within range 0 PF (Cubic Feet) to 5000 PF (Cubic Feet). AND
- 2 Price must be used in combination with other prices for the portion of the shipment subsequent to specified destination. Separate freight bills will be issued for each price used according to the provisions of Railway Accounting Rule 11. OR
- 3 Price applies in Shipper Owned or leased equipment. AND
- 3 Mileage allowance payments will not apply. AND
- 3 Price applies when the equipment capacity falls within range 5001 PF (Cubic Feet) to 999999 PF (Cubic Feet). AND
- 3 Price must be used in combination with other prices for the portion of the shipment subsequent to specified destination. Separate freight bills will be issued for each price used according to the provisions of Railway Accounting Rule 11. OR
- 4 Price applies in Railroad Owned or leased equipment. AND
- 4 Price applies when the equipment capacity falls within range 5001 PF (Cubic Feet) to 999999 PF (Cubic Feet). AND
- 4 Price must be used in combination with other prices for the portion of the shipment subsequent to specified destination. Separate freight bills will be issued for each price used according to the provisions of Railway Accounting Rule 11.

Origin				Destination
		F	or beyond the followin	g switching district(s:)
BRODHEAD, WI (City)				JANESVILLE, WI (City)
	WS	OR-LOCAL-WSOR (Rule	11)	
	Effective:	10/1/2021 Expiration:	9/30/2022	
Column 1	Column 2	Column 3	Column 4	
Tot. Rate - \$666	Tot. Rate - \$799	Tot. Rate - \$666	Tot. Rate - \$799	

Issued By



		Notes				
Specific	Rate Qualifiers					
<u>Col</u>	Rate Application	Minimum Amt.	Maximum Amt.	%Capacity Min.	<u>LFVC</u>	
	Rate Application is per car				N	

Specific Shipment/Equipment Conditions

- 1 Price applies in Shipper Owned or leased equipment. AND
- 1 Mileage allowance payments will not apply. AND
- 1 Price applies when the equipment capacity falls within range 0 PF (Cubic Feet) to 5000 PF (Cubic Feet). AND
- 1 Price must be used in combination with other prices for the portion of the shipment subsequent to specified destination. Separate freight bills will be issued for each price used according to the provisions of Railway Accounting Rule 11. OR
- 2 Price applies in Railroad Owned or leased equipment. AND
- 2 Price applies when the equipment capacity falls within range 0 PF (Cubic Feet) to 5000 PF (Cubic Feet). AND
- 2 Price must be used in combination with other prices for the portion of the shipment subsequent to specified destination. Separate freight bills will be issued for each price used according to the provisions of Railway Accounting Rule 11. OR
- 3 Price applies in Shipper Owned or leased equipment. AND
- 3 Mileage allowance payments will not apply. AND
- 3 Price applies when the equipment capacity falls within range 5001 PF (Cubic Feet) to 999999 PF (Cubic Feet). AND
- 3 Price must be used in combination with other prices for the portion of the shipment subsequent to specified destination. Separate freight bills will be issued for each price used according to the provisions of Railway Accounting Rule 11. OR
- 4 Price applies in Railroad Owned or leased equipment. AND
- 4 Price applies when the equipment capacity falls within range 5001 PF (Cubic Feet) to 999999 PF (Cubic Feet). AND
- 4 Price must be used in combination with other prices for the portion of the shipment subsequent to specified destination. Separate freight bills will be issued for each price used according to the provisions of Railway Accounting Rule 11.

Origin				Destination
		F	or beyond the followin	g switching district(s:)
BRODHEAD, WI (City)				MADISON, WI (City)
	WS	OR-LOCAL-WSOR (Rule	11)	
	Effective:	10/1/2021 Expiration:	9/30/2022	
Column 1	Column 2	Column 3	Column 4	
Tot. Rate - \$884	Tot. Rate - \$1017	Tot. Rate - \$884	Tot. Rate - \$1017	

Issued By



Specific Shipment/Equipment Conditions

- 1 Price applies in Shipper Owned or leased equipment. AND
- 1 Mileage allowance payments will not apply. AND
- 1 Price applies when the equipment capacity falls within range 0 PF (Cubic Feet) to 5000 PF (Cubic Feet). AND
- 1 Price applies when the equipment tare weight plus lading weight total falls within the range of 0 LB (Pounds) to 268000 LB (Pounds). AND
- 1 Price must be used in combination with other prices for the portion of the shipment subsequent to specified destination. Separate freight bills will be issued for each price used according to the provisions of Railway Accounting Rule 11. OR
- 2 Price applies in Railroad Owned or leased equipment. AND
- 2 Price applies when the equipment capacity falls within range 0 PF (Cubic Feet) to 5000 PF (Cubic Feet). AND
- 2 Price applies when the equipment tare weight plus lading weight total falls within the range of 0 LB (Pounds) to 268000 LB (Pounds). AND
- 2 Price must be used in combination with other prices for the portion of the shipment subsequent to specified destination. Separate freight bills will be issued for each price used according to the provisions of Railway Accounting Rule 11. OR
- 3 Price applies in Shipper Owned or leased equipment. AND
- 3 Mileage allowance payments will not apply. AND
- 3 Price applies when the equipment capacity falls within range 5001 PF (Cubic Feet) to 999999 PF (Cubic Feet). AND
- 3 Price applies when the equipment tare weight plus lading weight total falls within the range of 0 LB (Pounds) to 268000 LB (Pounds). AND
- 3 Price must be used in combination with other prices for the portion of the shipment subsequent to specified destination. Separate freight bills will be issued for each price used according to the provisions of Railway Accounting Rule 11. OR
- 4 Price applies in Railroad Owned or leased equipment. AND
- 4 Price applies when the equipment capacity falls within range 5001 PF (Cubic Feet) to 999999 PF (Cubic Feet). AND
- 4 Price applies when the equipment tare weight plus lading weight total falls within the range of 0 LB (Pounds) to 268000 LB (Pounds). AND
- 4 Price must be used in combination with other prices for the portion of the shipment subsequent to specified destination. Separate freight bills will be issued for each price used according to the provisions of Railway Accounting Rule 11.

Origin	Destination
	For beyond the following switching district(s:)
BRODHEAD, WI (City)	MILWAUKEE, WI (City)
	WSOR-LOCAL-WSOR (Rule 11)
	Effective: 10/1/2021 Expiration: 9/30/2022

Issued By



Column 1	Column 2	Column 3	Column 4
Tot. Rate - \$1369	Tot. Rate - \$1532	Tot. Rate - \$1463	Tot. Rate - \$1682

Specific Shipment/Equipment Conditions

- 1 Price applies in Shipper Owned or leased equipment. AND
- 1 Mileage allowance payments will not apply. AND
- 1 Price applies when the equipment capacity falls within range 0 PF (Cubic Feet) to 5000 PF (Cubic Feet). AND
- 1 Price applies when the equipment tare weight plus lading weight total falls within the range of 0 LB (Pounds) to 268000 LB (Pounds). AND
- 1 Price must be used in combination with other prices for the portion of the shipment subsequent to specified destination. Separate freight bills will be issued for each price used according to the provisions of Railway Accounting Rule 11. OR
- 2 Price applies in Railroad Owned or leased equipment. AND
- 2 Price applies when the equipment capacity falls within range 0 PF (Cubic Feet) to 5000 PF (Cubic Feet). AND
- 2 Price applies when the equipment tare weight plus lading weight total falls within the range of 0 LB (Pounds) to 268000 LB (Pounds). AND
- 2 Price must be used in combination with other prices for the portion of the shipment subsequent to specified destination. Separate freight bills will be issued for each price used according to the provisions of Railway Accounting Rule 11. OR
- 3 Price applies in Shipper Owned or leased equipment. AND
- 3 Mileage allowance payments will not apply. AND
- 3 Price applies when the equipment capacity falls within range 5001 PF (Cubic Feet) to 999999 PF (Cubic Feet). AND
- 3 Price applies when the equipment tare weight plus lading weight total falls within the range of 0 LB (Pounds) to 268000 LB (Pounds). AND
- 3 Price must be used in combination with other prices for the portion of the shipment subsequent to specified destination. Separate freight bills will be issued for each price used according to the provisions of Railway Accounting Rule 11. OR
- 4 Price applies in Railroad Owned or leased equipment. AND
- 4 Price applies when the equipment capacity falls within range 5001 PF (Cubic Feet) to 99999 PF (Cubic Feet). AND
- 4 Price applies when the equipment tare weight plus lading weight total falls within the range of 0 LB (Pounds) to 268000 LB (Pounds). AND
- 4 Price must be used in combination with other prices for the portion of the shipment subsequent to specified destination. Separate freight bills will be issued for each price used according to the provisions of Railway Accounting Rule 11.

Origin	Destination
	For beyond the following switching district(s:)
BRODHEAD, WI (City)	SLINGER, WI (City)
	WSOR-LOCAL-WSOR (Rule 11)

Issued By

Watco Price Management | 8000 W 110th Street | Overland Park, KS 66210 | PricingAdministration@Watco.Com



WSOR 4830 1000 B Page 12 of 13

Effective: 10/1/2021 Expiration: 9/30/2022				
	Column 1	Column 2	Column 3	Column 4
To	t. Rate - \$1171	Tot. Rate - \$1305	Tot. Rate - \$1171	Tot. Rate - \$1305

Specific Shipment/Equipment Conditions

- 1 Price applies in Shipper Owned or leased equipment. AND
- 1 Mileage allowance payments will not apply. AND
- 1 Price applies when the equipment capacity falls within range 0 PF (Cubic Feet) to 5000 PF (Cubic Feet). AND
- 1 Price applies when the equipment tare weight plus lading weight total falls within the range of 0 LB (Pounds) to 268000 LB (Pounds). AND
- 1 Price must be used in combination with other prices for the portion of the shipment subsequent to specified destination. Separate freight bills will be issued for each price used according to the provisions of Railway Accounting Rule 11. OR
- 2 Price applies in Railroad Owned or leased equipment. AND
- 2 Price applies when the equipment capacity falls within range 0 PF (Cubic Feet) to 5000 PF (Cubic Feet). AND
- 2 Price applies when the equipment tare weight plus lading weight total falls within the range of 0 LB (Pounds) to 268000 LB (Pounds). AND
- 2 Price must be used in combination with other prices for the portion of the shipment subsequent to specified destination. Separate freight bills will be issued for each price used according to the provisions of Railway Accounting Rule 11. OR
- 3 Price applies in Shipper Owned or leased equipment. AND
- 3 Mileage allowance payments will not apply. AND
- 3 Price applies when the equipment capacity falls within range 5001 PF (Cubic Feet) to 99999 PF (Cubic Feet). AND
- 3 Price applies when the equipment tare weight plus lading weight total falls within the range of 0 LB (Pounds) to 268000 LB (Pounds). AND
- 3 Price must be used in combination with other prices for the portion of the shipment subsequent to specified destination. Separate freight bills will be issued for each price used according to the provisions of Railway Accounting Rule 11. OR
- 4 Price applies in Railroad Owned or leased equipment. AND
- 4 Price applies when the equipment capacity falls within range 5001 PF (Cubic Feet) to 99999 PF (Cubic Feet). AND
- 4 Price applies when the equipment tare weight plus lading weight total falls within the range of 0 LB (Pounds) to 268000 LB (Pounds). AND
- 4 Price must be used in combination with other prices for the portion of the shipment subsequent to specified destination. Separate freight bills will be issued for each price used according to the provisions of Railway Accounting Rule 11.

Issued By

